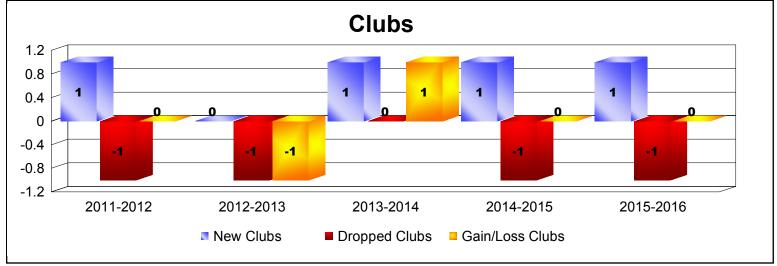
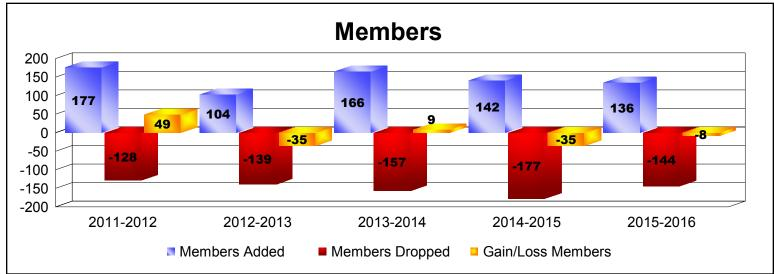
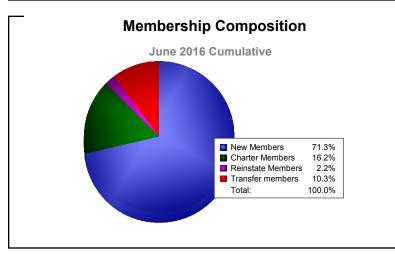
District 112 C

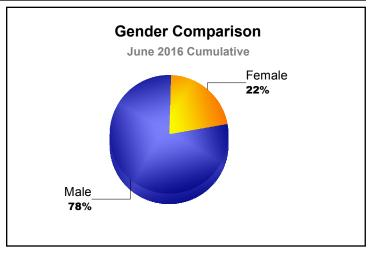
As of June 2016 Cumulative

Year	New Clubs	Dropped Clubs	Gain/ Loss Clubs	New Members	Charter Members	Reinstate Members	Transfer Members	Total Member Added	Total Members Dropped	Gain/ Loss Members
2011-2012	1	-1	0	137	23	1	16	177	-128	49
2012-2013	0	-1	-1	80	0	3	21	104	-139	-35
2013-2014	1	0	1	116	31	3	16	166	-157	9
2014-2015	1	-1	0	88	22	11	21	142	-177	-35
2015-2016	1	-1	0	97	22	3	14	136	-144	-8
Average	1	-1	0	104	20	4	18	145	-149	-4









MBR0065 Page 1 of 1 9/15/2016 10:42:49AM